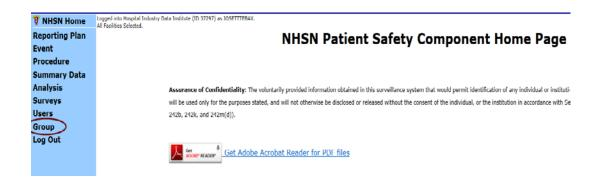
Joining a Group in NHSN

(User must be administrative-level to complete the process)

1. Access the NHSN Patient Safety Home Page and click on "Group".



2. Click on "Join" in the NHSN navigation bar



Page 1 of 4 March 3, 2015

3. Enter the HIDI Group ID and Password and click "Join Group"

Enter ID and Password for this facility to join a new group	
Group ID:	
Group Joining Password:	Join Group (2 HELP

*HIDI ID: 37297

*Password: MHA37297

4. Review the pop-up message and click "OK" to proceed



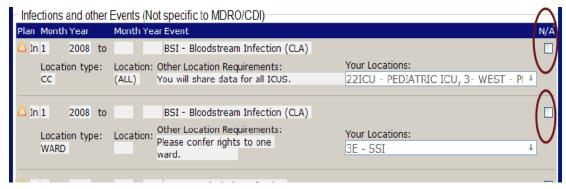
Page 2 of 4 March 3, 2015

5. The next screen will list the data that HIDI is requesting access to



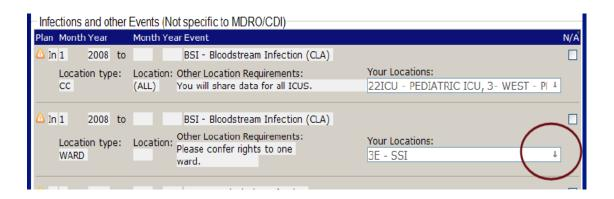
Basics to the Group Data Rights Template

- X in box indicates that the piece of data is being requested
- Facilities may check "N/A" to the right of each line item to exclude that item from being shared



Page 3 of 4 March 3, 2015

• Use drop-down boxes to include or specific locations



*Remainder of the screen cannot be edited

RESOURCES:

NHSN Help Desk: nhsn@cdc.gov

HNSN Home Page: http://www.cdc.gov/nhsn

MHA Staff: awilliams@mhanet.com

HIDI Staff: jbax@mhanet.com

Page 4 of 4 March 3, 2015